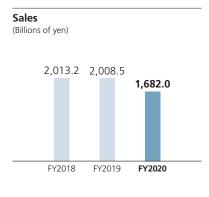
Financial and Future Financial Highlights







Profit (loss) attributable to owners of the parent/Profit (loss) margin (Billions of yen/%)



Profit (loss) attributable to owners of the parentProfit (loss) margin





Total equity attributable to owners of the parent Equity attributable to owners of the parent ratio (equity ratio)

ROE (%)



Consolidated interest-bearing debt (Billions of yen)



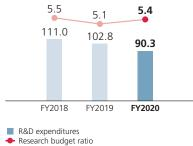




Business acquisitions 1 (Billions of yen)



R&D expenditures/Research budget ratio (Billions of yen/%)



Research budget ratio

INFO

1 Business acquisitions

Amount recorded under cash flows from investing activities in the Consolidated Statements of Cash Flows.

GHG emissions (Scope 1 and 2) 1 (1,000 t-CO₂)



GHG emissions (Scope 3)* (1,000 t-CO₂)



^{*} Procurement, use, and logistics categories

Renewable energy ratio





New resource incorporation rate (%)



FY2018 FY2019 FY2020

J.D. Power Japan Color Laser Printer **Customer Satisfaction Survey results** (Points)



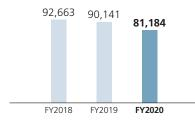
FY2018 FY2019 FY2020

Employee engagement



FY2018 FY2019 FY2020

Total number of employees



Average service length by gender (Years)



Ratio of women in managerial positions

(%)



-O- Ricoh Group (Japan)
-O- Ricoh Group (Global) Ricoh Company, Ltd.

^{*} Conducted at some major global affiliates in fiscal 2018 and fiscal 2019